

Curriculum Information Evening Year 5





















- To provide more information for parents and carers about the Year 5 Curriculum
- To highlight key events across the year
- Share information on how you can help/support your child with their learning

Don't worry... there will be the opportunity talk to you one-to-one as well!





We are part of Inspire Education Trust





- Walsgrave Church of England Academy
- Clifford Bridge Academy
- Whittle Academy
- Hearsall Community Academy
- Stockingford Academy
- Blue Coat Church of England Academy



- 6 schools 5 Primary 1 Secondary
- Mixed MAT 2 Church of England schools
- Pupils 3,800
- Staff 500
- 2 Local Authorities

Working together for the benefit of all of our pupils and staff

Staff in Year 5



Class Teachers:

Miss. McCarthy & Miss. Shepherd

<u>Support Staff</u>: Mrs. Kendrick & Mrs. Prince

Phase Leader for Years 5-6:

Miss. McCarthy





Miss L McCarthy Year 5 Teacher

Miss Shepherd





Mrs K Kendrick Year 5/6 HLTA

Mrs Prince Year 5/6 HLTA



Miss L McCarthy Year 5 Teacher





- English
- Mathematics
- Science
- Thematic Curriculum
- Religious Education
- PSHE
- MFL
- Computing/ICT
- PE

English in Year 5



English throughout Year 5 covers the following:

- Reading
- Writing
- Grammar
- Punctuation
- Spelling
- Handwriting





Writing in Year 5

At the end of Y5, children working at the expected standard should be able to:

Grammar and Punctuation
Write sentences including relative clauses beginning with relative pronouns e.g. who, which, where, when, whose, that
Indicate degrees of possibility using adverbs e.g. perhaps, surely
Use devices to build cohesion within a paragraph e.g. then, after that, this, firstly
Identify and use modal verbs to express future time and possibility e.g. <i>might, should, will, must; I might go to the park. They should be home soon.</i>
Begin to use the perfect form of verbs to mark relationships of time and cause (present perfect and past perfect)
Use brackets, dashes and commas to indicate parenthesis
Use commas to mark clauses and phrases to clarify meanings or avoid ambiguity
Use the range of punctuation taught at in lower Key Stage 2 mostly correctly
Composition
Plan writing by identifying the audience for and purpose of the writing
Begin to select appropriate grammar and vocabulary, considering how such choices can affect meaning
In narrative writing, describe settings and characters
In non-narrative writing, use further organisational and presentational devices to structure text and to guide the reader e.g. headings, bullet points, underlining
Link ideas across paragraphs using adverbials of time, place and number or tense choices
Edit vocabulary and grammar to improve consistency and effect
Proof-read for spelling and punctuation errors
Use an increasingly rich vocabulary, including ambitious vocabulary for their age
Transcription: Spelling
Spell some of the Y5/Y6 words correctly and use these appropriately in writing
Use some Y5 spelling rules and patterns from Spelling Strand Tracker within their writing
Transcription: Handwriting
Write legibly and fluently, with increasing speed (joined handwriting)

For children who have met all of the above criterion, they may then considered for working at a greater depth.

Greater Depth: Year 5

Write effectively and coherently for different purposes, drawing on their reading to inform the vocabulary and grammar of their writing *

Integrate dialogue to convey character and advance the action in narrative writing

Use a range of descriptive language to show atmosphere in narrative writing

Use a range of devices to build cohesion within and across paragraphs

Begin to write in a formal style when appropriate



Grammar and Punctuation

Writing (including Grammar and Punctuation) objectives for y5

At the end of Year 5, children working at the expected standard should be able to:

Grammar and Punctuation					
Use expanded noun phrases to convey complicated information concisely					
Write sentences including relative clauses beginning with relative pronouns e.g. who, which, where, when, whose, that					
Indicate degrees of possibility using adverbs e.g. perhaps, surely					
Identify and use modal verbs to express future time and possibility e.g. might, should, will, must; I might go to the park. They should be home soon.					
Use brackets, dashes and commas to indicate parenthesis					
Use commas to mark clauses and phrases to clarify meanings or avoid ambiguity					
Know and use the following words accurately when talking about sentences;					
Modal verb					
Relative clause, relative pronoun					
Parenthesis					
• Bracket, dash					
Cohesion					
Ambiguity					
Begin to use the perfect form of verbs to mark relationships of time and cause					



Spelling

Transcription: Spelling

Spell some of the Y5/Y6 words correctly and use these appropriately in writing

Use a thesaurus

Use Y5 spelling rules and patterns within their writing [RWInc Spelling 5]

Use dictionaries to check the spelling and meaning of words

Transcription: Handwriting

Write legibly and fluently, with increasing speed (joined handwriting)

Children will be sent home with weekly spellings to learn and will be tested on these the following week. The results of these tests can be found at the back of your child's diary.

There is also a list of the statutory spellings at the back of their diaries for them to learn.

Year 5 and 6 Statutory Spellings						
accommodate	category	determined	forty	marvellous	programme	soldier
accompany	cemetery	develop	frequently	mischievous	pronunciation	stomach
according	committee	dictionary	government	muscle	queue	sufficient
achieve	communicate	disastrous	guarantee	necessary	recognise	suggest
aggressive	community	embarrass	harass	neighbour	recommend	symbol
amateur	competition	environment	hindrance	nuisance	relevant	system
ancient	conscience	equipment	identity	оссиру	restaurant	temperature
apparent	conscious	equipped	immediate	occur	rhyme	thorough
appreciate	controversy	especially	immediately	opportunity	rhythm	twelfth
attached	convenience	exaggerate	individual	parliament	sacrifice	variety
available	correspond	excellent	interfere	persuade	secretary	vegetable
average	criticise	existence	interrupt	physical	shoulder	vehicle
awkward	curiosity	explanation	language	prejudice	signature	yacht
bargain	definite	familiar	leisure	privilege	sincere	
bruise	desperate	foreign	lightning	profession	sincerely	

Reading

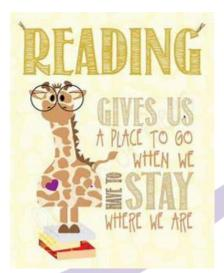
Read age-appropriat	e books with confidence and fluency (including whole novels) *
2	that shows understanding *
	e of root words, prefixes and suffixes both to read aloud and to understand the meaning of new
Comprehensio	n
Make comparisons w	thin and across books *
Work out the meaning	ng of words from the context *
Explain and discuss	their understanding of what they have read *
Draw inferences (su	h as characters' feelings, thoughts and motives) and justify these with evidence *
Predict what might I	appen from details stated and implied *
Summarise main ideo	is, identifying key details and using quotations for illustration *
Evaluate how author	s use language, including figurative language, considering the impact on the reader \star
Retrieve, record and	present information from non-fiction *
Read and discuss a wi	de range of fiction, poetry, plays, non-fiction and other reference material
Read books that are :	structured in different ways and read for a range of purposes
	about a range of books, including myths, legends and traditional stories, modern fiction, fiction itage and books from other cultures and traditions
Recommend books to	their peers, giving reasons for their choices
Identify and discuss	themes and conventions in and across a wide range of writing
Know a range of poet	ry by heart
Prepare poems and pl the meaning is clear t	ays to read aloud and to perform, showing understanding through intonation, tone and volume so o an audience
Ask relevant question	is to improve their understanding
Identify how languag	e, structure and presentation contribute to meaning
Distinguish between :	statements of fact and opinion
	ions about books that are read to them and those they can read for themselves, building on their and challenging views courteously
	ifications for their views

During the school day, the children will have a mixture of guided or whole class reading sessions that focus on developing their reading skills.

In addition to this, they will be heard read by an adult fortnightly or more frequently if needed.

The expectation is that your child will read at home and record it in their diaries **at least** three times a week, ideally daily.







Maths



This year, the children will revisit the different areas of maths and also complete a weekly arithmetic session.

The Maths No Problem overview is an example of which topics are covered.

PRIMARY MATHS SERIES – YEAR 5 AT A GLANCE

	AUTUMN TERM	SPRING TERM	SUMMER TERM	
Week 1			Geometry - Position and Direction: Position and Movement LESSON BREAKDOWN	
Week 2	Number and Place Value: Numbers to 1 000 000 LESSON BREAKDOWN	Numbers to 1 000 000 Fractions, Decimals and		
Week 3		Percentages: Fractions LESSON BREAKDOWN	Measurement: Measurements LESSON BREAKDOWN	
Week 4	Calculations: Addition and Subtraction			
Week 5		Mid-year (A) Tests and Remediation		
Week 6			Measurement: Area and Perimeter LESSON BREAKDOWN	
Week 7	Calculations: Multiplication and Division	Fractions, Decimals and Percentages: Decimals LESSON BREAKDOWN		
Week 8	LESSON BREAKDOWN		Measurement: Volume	
Week 9		Fractions, Decimals and Percentages: Percentage LESSON BREAKDOWN	LESSON BREAKDOWN	
Week 10	Calculations: Word Problems LESSON BREAKDOWN		Number and Place Value: Roman Numerals LESSON BREAKDOWN	
Week 11	Statistics: Graphs LESSON BREAKDOWN	Geometry – Properties of Shapes: Geometry LESSON BREAKDOWN	Review and Revision	
Week 12			End-of-year (B) Tests and Remediation	



Science

- To inspire a sense of excitement and curiosity about the world around us
- To develop scientific skills including questioning, investigating, observing and drawing conclusions
- To develop scientific knowledge and understanding
- To use scientific concepts to explain everyday occurrences
- To explore and appreciate the work of a range of great British and World scientists

Year 5	Property Puzzles	Forces in Action	A: Destination: Outer Space	Circle of Life	The Chemistry Kitchen	Don't stop me now!
			B: Danger: Low Voltage			



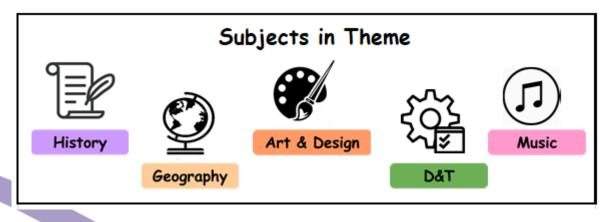


Theme

The subjects covered within The Thematic Curriculum are History, Geography, Music, Art and Design Technology.

There are also key opportunities to apply skills from English, Maths, Science and ICT. We also plan opportunities to develop Enterprise and Thinking skills.

Upper Key Stage Disaster! (S)		Greek Legacy (A)	Wild Waters (H & L)	
2	Natural and man-made disasters	A study of modern and ancient Greece	Rivers and Coasts	








- Children to come to school in their school uniform and change into their PE Kit.
- PE Kit requirements: white t-shirt, black shorts or jogging bottoms. Trainers/pumps.
- PE Days:
- Please remember that earrings must be taken out and as in school, long hair must be tied back.





PE in Year 5



It is important to remember that PE is part of the National Curriculum and is compulsory.

Some of the sports we will cover this year are:







Other subjects we will teach this year include:

- RE: Develop enquiry skills based upon Christianity and Islam.
- PSHE: Personal, social and emotional health education
- MFL: French/Spanish







- Parents evening:
- Residential Trip:
- Family assembly:







General Reminders

<u>Uniform</u>



- Full school uniform must be worn everyday.
- Earrings one small stud only in each ear
- Hair long hair must be tied up. No extreme hair styles are allowed. Accessories should be simple and in the school colours.
- No make up, nail polish or acrylic nails.

Please ensure all items of your child's uniform and PE kit are named clearly.

<u>Attendance</u>



Attendance is extremely important – every lesson counts

- If your child is sick, please phone school on the first day
- Please limit appointments in the school day
- Holiday requests during term time only approved in exceptional circumstances!
- Medicines in school
 - Asthma inhalers labelled please!
 - Prescription medicines to the office.





A bespoke home learning experience for every child, linked to Inspire theme learning and incorporating wellbeing, nature and getting active.





Home learning

_

Home learning is very important in Year 5.

Home learning includes:

- Weekly spellings (tested every Friday)
- Reading at least 3 times a week (at home)
- Inspire Challenge Awards
- Additional maths & English available online







We love to celebrate big and small successes.

- Year 5 rewards include:
- Merit certificate
- Raffle tickets (which means prizes!)
- Stickers
- Personalised Certificates
- Dojo Points
- Celebration days







If you have any worries or concerns, please contact class teachers or pastoral staff through the school office or at the start and end of the school day.

Year 5 Team




Miss L McCarthy Year 5 Teacher



Miss Shepherd

Pastoral Team







Thank you for attending